



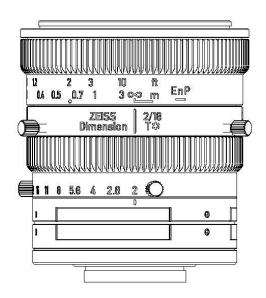
Features

Camera Mount Available with C mount

- fast f/2 aperture
- excellent image quality, leading to highest data precision over the complete image field
- for industrial cameras up to sensor sizes of 4/3"
- robust full-metal construction made of aluminium
- small and compact
- possibility to adjust the back focal distance to compensate for tolerances of camera bayonets
- possibility for azimuthal adjustment ensures best possible readability of scales
- fixable focus and aperture settings
- optimized spectral transmission in VIS and near IR range through ZEISS T* coating



Technical Specifications



_				
()	n	tı	•	al

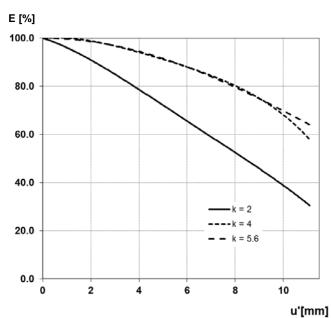
Focal length	18 mm	
Aperture range	f/2 – f/22 (continuous)	
Number of elements / groups	13 / 9	
Focus range (object to sensor)	170,5mm (0.56 ft)- ∞	
Min. free working distance	91,1mm (0.30 ft)	
Angular field (diag. / horiz. / vert.)	1": 47.38° / 39.99° / 27.13°	
	4/3": 62.12° / 51.22° / 39.42°	
Max. diameter of image field	1": 16mm (0.63"); 4/3": 21,64mm (0.83")	
Flange focal distance (in air)	17,526mm (0.69"), C mount	
Coverage at close range	1": 73,8mm x 49,1mm (2.91" x 1.93")	
	4/3": 97,0mm x 72,7mm (3.82" x 2.86")	
Image ratio at close range	1:5.6	
Position of entrance pupil (relative to image senso	r) 60,4 mm (2.38")	
Position of exit pupil (relative to image sensor)	39,2 mm (1.54")	
Physical		
Length (front to mount contact surface) (at inf.)	65,2 mm (2.57")	
Length (front to mount contact surface) (at MOD)	65,2 mm (2.57")	
Diameter (lens only)	57,0 mm (2.24")	
Diameter (with fixation screws)	63,0 mm (2.48")	
Filter-thread	M43 x 0.75	
Weight	291 g (0.64 lbs)	

C mount

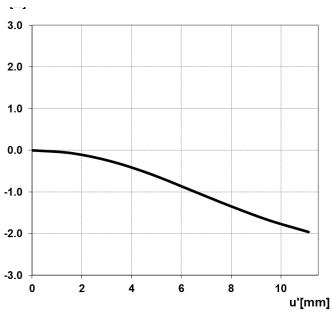
Camera mount



Relative Illuminance*



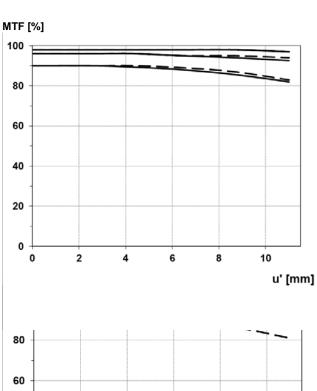
The relative illumination shows the decrease in image brightness from the image center to the edge in percent.



The relative distortion shows the deviation of the actual image height from the ideal one in percent.



MTF Charts*



he Modulation Transfer (MTF) as a unction of image height (u) and slit rientation (sagittal, tangential) has been leasured with white light at spatial equencies of R = 10, 20 and 40 /cles/mm.

number 2

- _ Sagittal
- . Tangential

number 4 __ Sagittal

.. Tangential



Spectral Transmission

